



## FORWARD-LOOKING STATEMENTS

This document contains "forward-looking statements" - that is, statements related to future, not past, events. In this context, forward-looking statements often address our expected future business and financial performance and financial condition, and often contain words such as "expect," "anticipate," "intend," "plan," "believe," "seek," "see," "will," "would," or "target." Forwardlooking statements by their nature address matters that are, to different degrees, uncertain, such as statements about our announced plan to reduce the size of our financial services businesses, including expected cash and non-cash charges associated with this plan; expected income; earnings per share; revenues; organic growth; margins; cost structure; restructuring charges; cash flows; return on capital; capital expenditures, capital allocation or capital structure; dividends; and particular uncertainties that could cause our actual results to be materially different than those expressed in our forward-looking statements include: obtaining (or the timing of obtaining) any required regulatory reviews or approvals or any other consents or approvals associated with our financial services businesses; our ability to maintain access to capital markets; changes in law, economic and financial conditions, including interest and exchange rate volatility, commodity and equity prices and the value of financial assets, including the impact of these conditions on our ability to sell or the value of incremental assets to be sold; the impact of conditions in the financial and credit markets on the availability and cost of GWG's funding; actual and expected actuarial and mortality experience; the adequacy of our cash flows and earnings and other conditions which may affect our ability to pay our debt and preferred dividends; the price we purchase life insurance policies in the secondary market; the effectiveness of our risk management framework;

the impact of regulation and regulatory, investigative and legal proceedings and legal compliance risks, including the impact of financial services regulation and litigation; adverse market conditions; and the other factors that are described in "Risk Factors" in our Annual Report on Form 10-K for the year ended December 31, 2014. These or other uncertainties may cause our actual future results to be materially different than those expressed in our forward-looking statements. We do not undertake to update our forward-looking statements.

This document includes certain forward-looking projected financial information that is based on current estimates and forecasts. Actual results could differ materially. This document also contains non-GAAP financial information. Management uses this information in its internal analysis of results and believes that this information may be informative to investors in gauging the quality of our financial performance, identifying trends in our results and providing meaningful period-to-period comparisons. For a reconciliation of non-GAAP measures presented in this document, see the accompanying supplemental information in our Annual Report on Form 10-K for the year ended December 31, 2015.

GWG's Investor Relations website is at www.gwglife.com contain a significant amount of information about GWG, including financial and other information for investors. GWG encourages investors to visit these websites from time to time, as information is updated and new information is posted.



## LIFE INSURANCE SECONDARY MARKET

- Leading purchaser of life insurance assets from seniors in an emerging market
- Market opportunity is estimated at \$200 billion annually and is virtually untapped
- Proprietary origination and operational platform in place to address the market
- \$945 million portfolio of life insurance policy benefits, generating non-correlated returns
- Seasoned management team with significant industry expertise and stock ownership

#### MARKET LEADER - SIGNIFICANT OPPORTUNITY - EMERGING MARKET



## OPPORTUNITY SENIORS & FINANCIAL ADVISORS



## **Consumers Owning** Life Insurance



SAVING FOR RETIREMENT

#### Retirees Stung by 'Universal Life' Cost

Retirees' premiums soar because interest rates fell

Retired high-school teacher Nicholas Vertullo long felt confihave to pinch pennies after he didn't fully understand. died. Nearly three decades ago, he bought a \$238,000 life-insur-

build. But the 8%-10% rates highlighted by many agents in years past weren't guaranteed - which buyers like Mr. Vertullo say they

The prevalence of so many

#### Look Under the Hood

If you own an old universal-life policy. It needs a checkup. Here are things to do:

■ CALL YOUR INSURANCE COMPANY and ask for an updated illustration to

#### **Historical Options**

Insured	Male, Age 80
Life Expectancy (yrs.)	5
Policy Benefit	\$1,000,000
Surrender Value	\$14,000

### **MARKET VALUE**

**Retained Policy** Benefit

Received Cash **Payment** 

Financial Advisor Compensation \$10,000



OSOO OF UNIVERSAL LIFE POLICIES LAPSE OR ARE SURRENDERED BEFORE A CLAIM\*

<sup>\*</sup>Life Insurance Settlement Association Testimony – Michigan House of Representatives Insurance Committee – May 14, 2009

# OPPORTUNITY ALTERNATIVE ASSET INVESTORS



What do Berkshire Hathaway, Blackstone, and Apollo know?

Ins. Co. Yield	YTM	Duration
Ins. Company Bond Yield <sup>(1)</sup>	3.02%	5.9 yrs.
Ins. Company Policy Portfolio Yield <sup>(2)</sup>	18.46%	5.9 yrs.

#### **15.44% YIELD GAIN**

- Origination Risk
- Longevity Risk
- Liquidity Risk

The life insurance secondary market offers an appealing value proposition:

- High Yields
- Investment Grade Credits
- Non-Correlated Assets
- Low Volatility

RAISED OVER \$370 MILLION FROM INVESTORS SEEKING EXPOSURE TO THIS ALTERNATIVE ASSET CLASS

# PROPRIETARY ORIGINATION & FINANCING PLATFORM SIGNIFICANT BARRIER TO ENTRY

<sup>(1)</sup> Blended Yield to Maturity of AXA 7.125% 2020, Manulife 4.9% 2020, LincNtl 4.0% 2023, AIG 5% 2023, ProctLife 7.375% 2019, MetLife 3.0% 2022, Pru 4.5% 2021

<sup>(2)</sup> Blended IRR based on historical returns on \$77.8M of benefits received and expected IRR of 11.1% on current \$945M face value

#### AT A GLANCE



# A LEADING ORGINATOR AND PURCHASER OF ALTERNATIVE LIFE INSURANCE ASSETS IN THE SECONDARY MARKET

- Established relationships with over 3,000 independent financial advisors
- Innovative retail investor base seeking alternative asset exposure
- Own a large and diverse portfolio of \$945 million in life insurance benefits
- YTD revenue up 30% year-over-year
- \$31 million of benefits collected 117% of premiums paid
- Estimated blended portfolio IRR of 18.5% (1)
- Cost of financing at 7.0%
- Estimated portfolio PV of \$436 million (2)
- Estimated NAV of \$13.26 per share (3)
- Recent stock price of \$6.00 per share



<sup>(1)</sup> Blended IRR based on historical returns on \$77.8M of benefits received and expected IRR of 11.1% on current portfolio of \$945M face value

<sup>(2)</sup> Non-GAAP estimated net present value of life insurance policy benefits using 6.98% discount rate equal to our weighted average cost of financing

<sup>(3)</sup> Non-GAAP Net Asset Value calculated as (2) above plus cash less interest bearing debt and preferred stock at redemption value

## MANAGEMENT TEAM AND BOARD SIGNIFICANT INDUSTRY EXPERIENCE



#### FOUNDED IN 2006 WITH INSTITUTIONAL BACKING WE HAVE ACQUIRED OVER \$1.8 BILLION OF LIFEINSURANCE BENEFITS



- Co-founder, Board of Directors
- Oversees strategy, active in dayto-day operations
- · Structured finance background

Jon Sabes, Chief Executive Officer



- Recently joined GWG in 2015
- More than 25 years experience
- · Background in national sales, market development and funds management

Mark Petersen, Head of Capital Markets



- Former President, AXA Distributors
- · Former President, RiverSource Distributors
- Former President, Colonial **Investment Services**
- · Designations include LUTC, CFP, CLU. Series 24/7

Jeffrey McGregor, Director



- 14 years of experience in life settlement market
- · Developed statutory/regulatory framework for life settlements
- Board Member, Life Insurance Settlement Association

Michael Freedman, President



- · Co-founder, Chairman of Board
- Participates in regular management oversight
- Founder and President, Insurance Studies Institute
- · Board Member, Life Insurance Settlement Association, 2012-2014

Paul Siegert, Executive Chairman



- Certified Public Accountant
- Former SVP, AXA Financial/Equitable Life Insurance
- Former Chairman and CEO, Grant Thornton Advisors
- · Former National Managing Partner, Grant Thornton Advisors

David Abramson, Director




- · Recently joined GWG in 2014
- · Background in financial services, institutional finance
- · Oversees IR, capital allocation, risk mgmt., SEC reporting

#### Bill Acheson, Chief Financial Officer



- · Registered FINRA Arbitrator
- Executive with 35 years experience in financial services at Merrill Lynch
- · Former Director of Financial Institutions, Merrill Lynch
- B.A., Centre College

Charles Maguire III, Director



- · Financial and marketing executive -20 years
  - · Former SVP, Marketing, Target Corporation
  - · Former President, Target Bank
  - Former VP and Assistant Treasurer Conseco Finance

Shawn Gensch, Director

# LARGE AND UNTAPPED MARKET OPPORTUNITY



\$1.7B

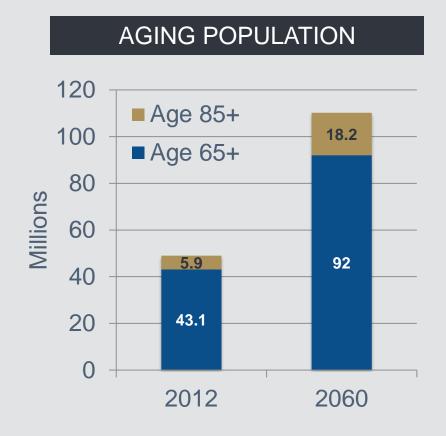
ESTIMATED AMOUNT OF INSURANCE BENEFITS PURCHASED IN 2014

\$182B

ESTIMATED MARKET POTENTIAL IF CONSUMERS WERE AWARE IN 2015

1%

PENETRATION OF THE ADDRESSABLE SECONDARY MARKET



#### **KEY MARKET DRIVERS**

LOW SURRENDER VALUES, UNAFFORDABLE PREMIUMS, RETIREMENT FINANCIAL NEEDS



## POSITIVE REGULATORY ENVIRONMENT





#### States Ease Use of Life Policies for Elder Care

#### By KELLY GREEN

State lawmakers are encouraging elderly residents to use life insurance as a way to pay for long-term care—and lower the Medicaid tab in the process. The strategy marks a tacit endorsement of so-called life settlements, a practice in which policyholders sell their cable bank account used solely to pay for long-term care. Medicaid is a jointly run state and federal health program for the poor that also provides longterm care to people who generolly have used in all but a few

thousand dollars in savings.

In most cases, there is nothing to prevent life-insurance owners from selling the policies now to pay for long

desperation of lawmakers to stem rising Medicald costs as 78 million baby boomers head into old age. "It saves the state money, because otherwise you would

"It saves the state money because otherwise you woul just cash in the value of th life insurance and get \$5,00 or something, and go on th Medicaid roll immediately, said Tave Ban Crais Filant for 15 years. For almost fivyears, his father has lived it a facility that costs more than \$5,400 a month. He pays fohalf of it with a long-term-can insurance policy that will ru out Dec. 31. Mr. Anderson has been covering the rest will his own savings. Now, he saidhis increasingly frail mothe needs to move to a facility, a 42 STATES REGULATE OUR MARKET

90% of the U.S. POPULATION

T STATES REQUIRE CARRIERS TO DISCLOSE SECONDARY MARKET OPTIONS PRIOR TO SURRENDER

# **Stable and Settled Environment Recent Events**

- Medicaid Laws: Texas, Kentucky
- Proposals Bills New York,
   Pennsylvania, Massachusetts, Maine,
   Louisiana, Georgia, New Jersey

CONSUMER COMPLAINTS REPORTED NATIONALLY
IN THE INDUSTRY SINCE 2011



### KEY FEATURES OF REGULATION

#### TRANSPARENCY

- Risk Disclosures
- Disclosure of Alternatives
- Transactional Disclosures

#### ACCOUNTABILITY

- Licensing of Buyers & Brokers
- State Approved Forms
- State Approved Anti-Fraud Plans

#### **CONSUMER PROTECTIONS**

- Competency Certification
- Beneficiary Acknowledgment
- Privacy Protections

#### INVESTOR PROTECTION

- Quiet Title
- Security Defined for Investors
- Federal and State Enforcement



## ORIGINATION NETWORK

- Financial Advisors Appointed Agents
  - 3,000+ Independent Financial Advisors
- Source Policies **Portfolio** Provide Capital **Financial Advisors Consumer Direct Market Brokers** \$945 million **Policy Owners** Life Insurance Benefits > 97% Investment Grade Rated **Consumer Direct A** Lincoln John Hancock Financial Group® TRANSAMERIC **Market Brokers**

#### PORTFOLIO SUMMARY

Life Insurance Portfolio \$945 million
Investment Cost Basis \$353 million
Number of Policies
Avg. Age of Insured (Yrs.)
Avg. Life Expectancy (Yrs.) 6.6
Blended IRR (1)
Investment Grade Policies 97%

#### A.M. BEST METHODOLOGY -Life Settlement Securitization February 21, 2014

A life settlement is an insurance policy sold by the owner - typically the insured or a trust - for an amount greater than the surrender value of the policy but lower than the face amount of the policy. The purchaser of the life settlement becomes the new owner and beneficiary of the life insurance policy and is responsible for making future premium payments and collecting the death benefit of the insured. Exhibit 1 lists some of the reasons to sell an insurance policy.

The life settlement market is an outgrowth of the viatical market, in which policies of the terminally ill - normally those insureds expected to die within two years the life settlement market, however, insureds generally are over 65 years (but mostly are in their 70s). In addition, the • Liquidate policies donated to not-for-profits; or insureds in the life settlement market, however,

#### Exhibit 1 Reasons to Sell an Insurance Policy

. Premiums paid by the policyholder have become unaffordable, and the policy is in

· Estate-planning needs of the insured have changed significantly

Funds are needed for long-term health care;

- are bought and sold. In • Beneficiary has changed because of death or diverces

. Disposal of unneeded "key-man" insurance or other business-owned insura

. Fund new annuities, life insurance or investments

. Satisfy the need for cash in a forced liquidation due to bankruptcy or fina

typical life expectancy of

• Dispose of policies that no longer are needed or wanted for a variety of other

is currently about 11 to 12 years, indicating that the insureds in this market do not generally have catastrophic medical impairments. In addition, the average size of the insurance policies in the life settlement market is typically over \$1 million dollars as opposed to an average of about \$80,000 in the viatical market.

Source: AM Best 2014. The Life Settlement Securitization is the basis of GWG's origination practices. GWG makes no representation that it is rated by AM Best or would be able to receive a rating by AM Best.



\$132,325,000 S&PA+



\$120,305,000 S&P AA-



\$102,876,000 S&P AA-







\$86,070,000 S&P AA-

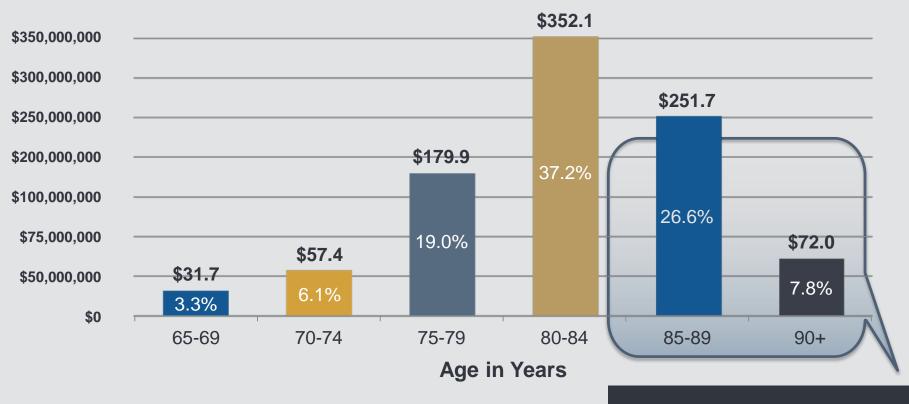
\$62,475,000 S&PA



### PORTFOLIO BREAKDOWN BY AGE

#### DISTRIBUTION OF POLICY BENEFITS BY INSURED'S AGE

\$945M – Portfolio Benefits | 82.6 Years – Average Age



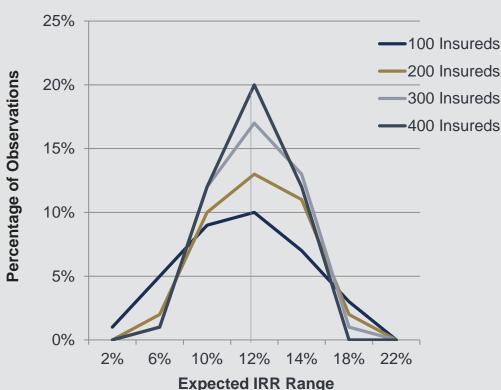
\$324 MILLION (34%) > 85 yrs.

# PORTFOLIO PERFORMANCE AND EXPECTED RETURNS



# AS THE NUMBER OF INSUREDS INCREASE, RETURNS CAN BE PROJECTED WITH GREATER CERTAINTY

## Expected Yield Results Versus Number of Insureds



#### Source: A.M. Best Life Settlement Securitization Report 2014

#### **Portfolio History**

Aggregate Face Value <sup>(1)</sup>	\$1.023 million
Number of Policies	432
Aggregate Benefits Received	. \$77.8 million
Number of Policies Matured	36
Blended IRR (2)	18.46%

#### **Current Portfolio**

Current Portfolio Face Value \$945 million
Number of Policies
TTM Benefits Received \$31 million
TTM Premiums Paid \$27 million
Expected IRR11.1%

<sup>(1)</sup> Aggregate face value includes all policies acquired since 2009, including current portfolio of \$945M face value and \$77.8M of benefits received

<sup>(2)</sup> Blended expected IRR based on historical results on \$77.8M of benefits received and expected IRR of 11.1% on current \$945M portfolio face value



### ATTRACTIVE STOCK VALUATION

#### NET ASSET VALUE (1)

Life Insurance Portfolio \$944.8 million
Discount Rate 7.0%
Net Present Value \$435.7 million (2)
Cash
Debt & Preferred Stock (\$393.7 million)
Total NAV \$78.8 million







Shares Outstanding	5.9 million
Estimated NAV per Share	\$13.26
Recent Stock Price	\$6.00



COMMON STOCK OFFERS COMPELLING VALUE
NON-CORRELATED ALTERNATIVE ASSET RETURNS
ORIGINATION PLATFORM
GROWTH OPPORTUNITY

<sup>(1)</sup> Non-GAAP Net Asset Value

<sup>(2)</sup> Non-GAAP estimated net present value of life insurance policy benefits using 6.98% discount rate equal to weighted average cost of financing



### 2015 YTD FINANCIAL HIGHLIGHTS

# OUR BUSINESS HAS CONTINUED TO IMPROVE ACROSS A NUMBER OF FINANCIAL AND OPERATING METRICS

- Revenue up 30% year-over-year
- \$31 million of TTM benefits received 117% of premiums
- 3,000+ financial advisors added to the platform
- ~20% of the 2015 policy pipeline from direct originations
- \$122 million investor capital raised up 100% from 2014
- Launched \$100 million Redeemable Preferred Stock offering



#### **BALANCE SHEET SUMMARY**

#### OUR NEAR-TERM OBJECTIVE STRENGTHEN OUR BALANCE SHEET IMPROVING OUR CAPITAL STRUCTURE

- \$37 million cash and equivalents
- \$355 million portfolio GAAP value<sup>(1)</sup>
- \$65 million out on \$105 million revolving credit facility
- \$370 million of Fixed Income investor debt (L Bond/Series I)
- \$23 million preferred stock redemption value
- 5.9 million common shares outstanding (basic)
- 82% of common shares owned by management



#### KEY INVESTMENT HIGHLIGHTS

MARKET LEADER IN THE LIFE INSURANCE SECONDARY MARKET WITH LIMITED DIRECT COMPETITION

ADDRESSING A \$200 BILLION MARKET THAT IS VIRTUALLY UNTAPPED AND GROWING

3,000+ FINANCIAL ADVISOR ORIGINATION AND OPERATIONAL PLATFORM IN PLACE TO EXECUTE GROWTH PLANS

\$945 MILLION PORTFOLIO OF LIFE INSURANCE POLICIES, GENERATING NON-CORRELATED RETURNS

\$31 MILLION IN TTM BENEFITS RECEIVED; BLENDED PORTFOLIO IRR OF 18.5%; COST OF FINANCING OF 7.0%

SEASONED MANAGEMENT TEAM WITH SIGNIFICANT INDUSTRY EXPERTISE AND STOCK OWNERSHIP



# Appendix

# RELATED INDUSTRY ARTICLES AND REPORTS



2015: Life Settlements and Secondary Market Annuities - Opportunities and Challenges

https://www.conning.com/viewpublications-article.aspx?id=12873

Retirees Stung by 'Universal Life' Cost – The Wall Street Journal – Aug. 9, 2015

http://www.wsj.com/articles/cost-of-universal-life-insurance-stings-retirees-1439172119

Surprise: Your Life-Insurance Rates Are Going Up – The Wall Street Journal – Dec. 4, 2015

http://www.wsj.com/articles/surprise-your-life-insurance-rates-are-going-up-1449225000

Life Settlement Securitization – A.M. Best Methodology – Feb. 1, 2014

http://www3.ambest.com/ambv/ratingmethodology/OpenPDF.aspx?rc=197705

Life Insurance Settlement Association Testimony – Michigan House of Representatives Insurance Committee – May 14, 2009

https://legislature.mi.gov/documents/2009-

2010/CommitteeDocuments/House/Insurance/Testimony/Committee12-5-14-2009-2.pdf